

Professional Stacked Washers SPS100, SPSC100 and Dryers SDS200, SDSC200

FEATURES STACK UNITS

- Totally freestanding:can be instaled on any floor and any level
- Reduced floor space
- OPL or Coin operated versions
- Top, front and side panels standard available in anthracite grey
- Door opens 180° for easy loading and unloading
- LED indication of the status of the program
- Time remaining countdown

FEATURES WASHER EXTRACTORS

- Stainless steel outer and inner drum
- Industry-leading 440 G-Force extraction removes more moisture, minimizing drying times and utility costs
- Suspension with new out-of-balance logic
- · Soap box with four compartments
- Standard with drain pump, drain valve optionally available
- Electrical heating or boiler-fed
- 6 wash programs
- Possibility of programming cycle modifier options » Added prewash » Extra wash time » Extra rinse

FEATURES DRYERS

- Galvanized steel cylinder
- Oversized lint filter located in front for easy cleaning
- Powerful exhaust blower assures short drying times and low operating costs
- Electrical or gas heating
- 4 drying programs
- LED indication of the status of the program



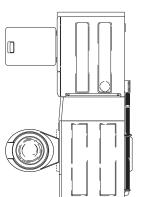
ТҮРЕ		WASHER	
CAPACITY	kg	10	
DRUM VOLUME	1	96,8	
MOTOR			
Frequency controlled	kW	0,67	
EXTRACTION SPEED	rpm	1200	
G-FACTOR		440	
ELECTRICAL		1x220-240V 50/60Hz	
CONNECTION		3x220-240V 50Hz	
		3x380-415V 50Hz	
ELECTRICAL HEATING	kW	4,8	
DRAIN			
Pump		standard	
Drain valve		available	


ТҮРЕ		DRYER			
CAPACITY	kg	10			
DRUM VOLUME		198			
ELECTRICAL		1×220-240V 50/60Hz			
CONNECTION		3×220-240V 50Hz			
		3x380-415V 50Hz			
ELECTRICAL	kW	5,2 (230V)			
HEATING		5,3 (400V)			
GAS HEATING	kW	7,3			
MOTOR POWER	kW	0,25			

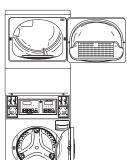
ТҮРЕ		SPS100	SPSC100	SDS200	SDSC200
MODEL		washer/dryer		dryer/dryer	
USE	I	OPL	COIN	OPL	COIN
DIMENSIONS H×W×D	mm	1986×683×704		1986x683x737	
TRANSPORT DATA	kW				
Gross weight	kg	193		127 (el.) /132 (gas)	
Net weight	kg	177		120 (el.) /125 (gas)	
Volume (packed)					
Cardboard packing	m ³	1,25		1,30	
Dimensions (packed)					
H×W×D	mm	2032×737×832		2032×737×865	

Front View

Side View

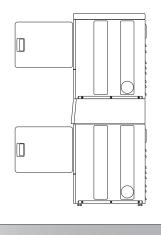


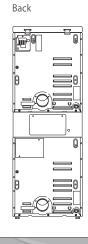




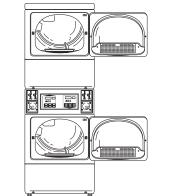
SPS100/ SPSC100

Side View





Front View



SDS200/SDSC200

Lavamac preserves the right to change the machines and the specification in this leaflet at any time, without prior notice. Details and photographs are only for information and never binding.



